

Cleaning Out Gutters

futters protect your home from water damage, yet they're often overlooked until a problem arises.

Regular cleaning and maintenance can prevent costly repairs and structural issues. Hiring a professional service ensures the job is done safely and effectively.

Gutters direct rain water away from your home's foundation and prevent erosion, basement flooding and damage to siding and landscaping. When gutters become clogged with debris, they can overflow, leading to water damage, mold growth and pest infestations. In winter, clogged gutters contribute to ice dams, which can cause roof damage and leaks.

Regular maintenance helps extend the life of your gutter system. Neglected gutters can sag, pull away from the house, or develop rust and cracks, requiring costly replacements. Cleaning at least twice a year — typically in spring and fall — helps ensure gutters function properly year-round.

SIGNS YOUR GUTTERS NEED CLEANING

Knowing when to clean your gutters can prevent problems before they escalate. Common warning signs include:

• Water spilling over the sides during rain.



© ADOBE STOCK

- Sagging or detached gutters.
- Plant growth in the gutter.
- Staining on exterior walls.
- Pooled water around the foundation.

Ignoring these signs can lead to costly home repairs, so regular inspections are recommended.

WHY HIRE A PROFESSIONAL?

While some homeowners attempt to clean gutters themselves, hiring a professional offers several benefits. Professionals have the right tools and experience to complete the job safely and thoroughly. They can inspect for damage, ensuring minor issues don't become major problems.

Gutter cleaning involves working at heights, which poses a risk of falls. Professionals use proper safety equipment and techniques to minimize hazards. Additionally, they can efficiently remove debris and check for leaks or structural issues that may go unnoticed by an untrained eye.

CHOOSING A RELIABLE GUTTER CLEANING SERVICE

Finding the right service provider ensures your gutters remain in good condition. Consider the following when hiring a professional:

- Experience and reputation: Look for companies with positive reviews and years of experience.
- Licensing and insurance: Ensure the service is licensed and carries liability insurance.
- **Pricing and services:** Compare quotes and confirm

what's included, such as debris removal and minor repairs.

- **Guarantees:** Some companies offer warranties on their work, providing peace of mind.
- **References:** Ask for recommendations from neighbors.

Regular gutter maintenance protects your home from costly water damage and structural issues. Hiring a professional ensures your gutters stay clear and functional, helping to safeguard your investment for years to come.

When to Call in a Septic Expert

It's not a fun thing to think about, but a home's wastewater management and septic system keeps a home clean and healthy.

It's as much a part of a home's infrastructure as the electrical system. When properly maintained, it provides years of reliable service, efficiently handling wastewater without issue. However, neglecting regular upkeep can lead to costly repairs, unpleasant odors and even health hazards.

Knowing when to call in an expert for septic system maintenance or repair can prevent minor issues from becoming major problems.

Septic systems rely on a combination of natural processes and mechanical components to treat and dispose of household wastewater. Over time, solid waste accumulates in the tank, and, if not pumped out regularly, it can clog pipes, cause backups and reduce the system's effectiveness. Experts recommend having a septic tank inspected every one to three years and pumped every three to five years, depending on usage and household size.

In addition to routine pumping, maintaining the drain field—the underground area where treated water is absorbed into the soil—is equally important.



© ADOBE STOCK

Excessive water usage, tree roots and compacted soil can all interfere with its function, leading to slow drainage and potential system failure.

SIGNS YOU NEED A SEPTIC PROFESSIONAL

Even with regular maintenance, issues can arise. Some signs that indicate the need for professional septic service include:

- Slow drains and backups. If sinks, showers or toilets are draining slowly or backing up, it may indicate a full tank or a clog in the system.
 - Foul odors. A strong

sewage smell inside or outside the home could mean the tank is overflowing or leaking.

- Pooling water or lush grass over the drain field. If the area around the drain field is unusually wet or has excessive plant growth, it may signal a leak or poor drainage.
- **Gurgling sounds.** Strange noises from plumbing fixtures can suggest a blockage in the system.
- **Sewage in the yard.** The most serious sign of a failing septic system is raw sewage surfacing near the tank or drain field, requiring immediate attention.

HIRING A SEPTIC SYSTEM EXPERT

Because septic systems require specialized knowledge and equipment, it's rarely a do-it-yourself job. Hiring a professional for maintenance and repairs is almost always your best bet. When choosing a septic service provider, look for a licensed and insured company with experience in inspections, pumping, repairs and system replacements.

When interviewing a contractor, ask about their credentials, the services they provide and whether they offer emergency repairs. A

reputable expert will assess the entire system, identify potential issues and recommend solutions that align with local health and environmental regulations.

Homeowners can extend the life of their septic system by following best practices, such as conserving water, avoiding flushing non-biodegradable items and keeping heavy vehicles off the drain field.

Regular maintenance, combined with professional inspections, helps ensure the system operates efficiently and safely for years to come.


Calling on a Chimney Sweep

A warm, crackling fire on a cold night creates a cozy atmosphere, but a neglected chimney can pose serious risks to a home and its occupants.

Regular chimney sweeping and fireplace maintenance contribute to safety and efficiency, helping to prevent fires, carbon monoxide buildup and costly structural damage. Hiring a professional chimney sweep ensures that your fireplace operates safely and effectively year after year.

Over time, chimneys accumulate creosote, a highly flammable residue left behind by burning wood. If not regularly cleaned, creosote buildup can ignite, leading to dangerous chimney fires that may spread to the rest of the home. Even gas fireplaces require maintenance to ensure proper venting and to check for blockages that could cause carbon monoxide poisoning.

Beyond fire hazards, moisture infiltration is another common issue. Cracks in the chimney liner or masonry allow water to seep in, leading to deterioration and potential structural damage. Regular inspections can identify these problems early, preventing costly repairs down the line. A clean chimney also improves efficiency by allowing smoke and gases to exit the home



© ADOBE STOCK

properly, reducing backdrafts and indoor air pollution.

The National Fire Protection Association recommends having chimneys, fireplaces and vents inspected at least once a year. How often a chimney needs cleaning depends on usage. A household that burns wood frequently may need a cleaning every season, while occasional fireplace users might require service every one to two years. Even if a fireplace is rarely used, annual inspections remain important to check for animal nests, debris or deterioration.

HIRING A PROFESSIONAL CHIMNEY SWEEP

Chimney sweeping is a specialized trade that requires knowledge of fire safety, ventilation and masonry. When hiring a professional, look for one certified by the Chimney Safety Institute of America (CSIA) or a similar organization. A reputable chimney sweep will inspect the entire system, including the chimney liner, damper and firebox, ensuring all components are in good condition.

When interviewing a chimney sweep, ask about their experience, certifications and whether they provide a detailed inspection report. It's also a good idea to check reviews and ask for references. Be wary of companies that offer unusually low prices, as some scammers advertise cutrate chimney cleanings only to upsell unnecessary repairs.

ADDITIONAL FIREPLACE MAINTENANCE TIPS

Between professional cleanings, homeowners can take steps to maintain their fireplace and chimney. Burning seasoned hardwood rather than green or soft woods helps reduce creosote buildup. Using a fireplace screen prevents embers from escaping, while regularly checking the chimney cap ensures that animals and debris don't create blockages. After each fire, removing ashes and ensuring the damper is properly closed when the fireplace is not in use can also improve efficiency and prevent drafts.

Choosing a Pest Control Service


Pest infestations
can be more than
just a nuisance. From
termites weakening
a home's structure
to rodents carrying
disease, an
unchecked problem
can quickly escalate.

Hiring a professional pest control service is often the best solution. Here's what to consider when selecting a pest control provider.

Before contacting a pest control company, determine the scope of your problem. Are you dealing with an isolated issue such as ants in the kitchen or is there a recurring rodent problem? Some companies specialize in certain pests, while others offer comprehensive services. Identifying the problem will help you find the right provider.

CHECK CREDENTIALS

A reputable pest control service will be properly licensed and certified. Most states require technicians to be trained and licensed to apply pesticides. Verify a company's credentials by checking with your state's pesticide regulatory office. Membership in professional organizations such as the National Pest Management Association (NPMA) can also indicate adherence to industry standards.



© ADOBE STOCI

Experience matters when it comes to pest control. Look for companies with a proven track record in handling your specific pest issue. Read online reviews and ask for references to gauge customer satisfaction. Word of mouth can be a valuable tool, so ask friends or neighbors if they've had success with a particular company.

UNDERSTAND TREATMENT METHODS

Different pest control companies use different approaches.

Some emphasize eco-friendly methods with minimal pesticide use, while others rely on chemical treatments. If you have children, pets or environmental concerns, ask about alternative solutions. A good provider will explain their methods and why they are effective.

GET A DETAILED ESTIMATE

Reputable companies provide a written estimate detailing the type of service, cost and any follow-up

treatments required. Be wary of companies that give quotes over the phone without an inspection. Pricing can vary based on the severity of the infestation, type of treatment and size of your home.

Many pest control services offer guarantees, but the terms can differ. Some companies provide free follow-ups if pests return within a certain timeframe, while others may require an additional fee. Read the fine print and clarify any guarantees before committing.

AVOID RED FLAGS

Be cautious of companies that pressure you into signing a contract, quote unrealistically low prices or lack proper credentials. High pressure sales tactics or vague service descriptions are warning signs of an unreliable provider.

Choosing the right pest control service requires research, but taking the time to vet providers will ensure effective and safe pest management. By following these guidelines, you can protect your home and family from unwanted invaders.

Bring in a Pro to Declutter

Clutter can quickly overwhelm a home, making it difficult to find what you need and adding unnecessary stress to daily life.


Whether you're downsizing, preparing for a move or simply seeking a more organized space, a professional organizer can help. These experts offer tailored strategies to declutter, optimize storage and create lasting organization systems that fit your lifestyle.

While some people enjoy tackling clutter on their own, others may need extra guidance. A professional organizer is a great resource if you:

- Feel overwhelmed by clutter. If you don't know where to start or feel stuck in a cycle of tidying and re-cluttering, an expert can break the process into manageable steps.
- Are going through a major life transition. Moving, downsizing, welcoming a new family member or adjusting after a loss can create clutter challenges. An organizer can help you navigate the change.
- Struggle with time management. Busy professionals and families often lack time to tackle cluttered spaces effectively. An organizer can streamline the process and offer solutions to maintain order.
- Want to create better storage solutions. If your home lacks efficient storage, an expert can recommend and implement systems that maximize space and keep things accessible.

WHAT TO EXPECT FROM A PROFESSIONAL ORGANIZER

Organizers work with clients to create functional, personalized systems. They may help sort and categorize items,



© ADORE 210CF

suggest storage solutions and teach organizing techniques to maintain order. Many also provide emotional support, especially when letting go of sentimental belongings.

Some professionals specialize in specific areas, such as home offices, digital organization or helping individuals with ADHD or hoarding tendencies. Others focus on preparing homes for sale or managing estates.

To find the right fit, ask potential organizers:

• What is your organizing philosophy? Some take a minimalist approach, while others focus on maximizing storage. Ensure their style

aligns with your goals.

- What services do you offer? Some professionals provide hands-on decluttering, while others offer virtual consultations, packing assistance or digital organization.
- How do you charge for your services? Organizers typically charge by the hour or offer package deals. Ask about pricing and potential additional costs.
- What experience and certifications do you have? While certification isn't required, many organizers hold credentials from groups like the National Association of Productivity & Organizing Professionals (NAPO).

• Can you provide references or testimonials? Speaking with past clients can help gauge effectiveness and reliability.

FINDING THE RIGHT HELP

Professional organizers can be found through referrals, online directories and local organizing associations. Reading reviews and scheduling a consultation can help ensure the person you hire fits your needs and personality.

Investing in an expert can save time, reduce stress and create a more functional, peaceful living space. Whether tackling a single room or your entire home, a professional organizer can help bring lasting order to your life.

Keeping a Roof Over Your Head

Your roof is one of the most critical components of your home, protecting against the elements and ensuring structural integrity.

Over time, wear and tear, weather damage and age can compromise its effectiveness. When issues arise, homeowners must decide whether to repair or replace their roof—and finding the right professional can make either job easier.

Not every roofing issue requires a full replacement. In many cases, a repair can extend the life of your roof while saving money. Consider these factors when deciding:

- Age of the roof. Asphalt shingle roofs typically last 20 to 30 years. If your roof is nearing the end of its lifespan, replacement may be the better long-term investment.
- Extent of damage. Isolated damage, such as a few missing shingles, can usually be repaired. However, widespread issues like curling shingles, sagging or extensive leaks may signal the need for a full replacement.
- Cost considerations. If repairs add up to half the cost of a new roof, replacing it might be more cost-effective in the long run.
- Energy efficiency. Older roofs may lack proper insulation, leading to higher energy



bills. A new roof with modern materials can improve efficiency and reduce costs over time.

HOW TO HIRE THE RIGHT ROOFING CONTRACTOR

A quality roofing contractor ensures the job is done correctly, safely and in compliance with local building codes. Here's how to find a reputable professional.

• Check credentials. Verify that the contractor is licensed, insured and bonded. Insurance protects you from liability in case of accidents, while licensing ensures they meet industry standards.

- Research reviews and references. Look for online reviews and ask for references from past clients. A reputable contractor should be able to provide a portfolio of completed projects.
- Get multiple estimates.
 Request at least three written estimates to compare pricing, materials and warranties. Be wary of unusually low bids, which may indicate subpar materials or workmanship.
- Ask about experience and specializations. Some contractors specialize in specific roofing types, such as metal, slate or asphalt shingles. Ensure they have experience

with your roof's material and structure.

- Understand warranty options. A reliable contractor should offer both a manufacturer's warranty (covering materials) and a workmanship warranty (covering labor). Clarify what is included and how long the coverage lasts.
- Review the contract carefully. Before signing, ensure the contract includes details on materials, project timeline, payment schedule and cleanup responsibilities. Avoid paying the full amount upfront most reputable contractors require a deposit with the balance due upon completion.

FINDING A TRUSTED PROFESSIONAL

Start by seeking recommendations from neighbors, local real estate agents or home improvement organizations. Online directories, trade associations like the National Roofing Contractors Association (NRCA) and local Better Business Bureau (BBB) listings can also help identify qualified professionals.

Taking the time to hire a skilled, trustworthy roofing contractor ensures your roof remains a strong, durable shield for your home — whether it needs a simple repair or a full replacement.


Automation and Integration

Homeowners have more options than ever for automating and integrating their living spaces.

From security systems to lighting controls, smart home installations can enhance convenience, security and energy efficiency. While many devices are designed for DIY setup, hiring a professional can ensure seamless integration and maximize functionality.

A smart home installation can encompass a wide range of devices and systems designed to work together. Some of the most common features include:

- Smart security systems: Cameras, video doorbells, motion detectors and smart locks that allow remote monitoring and control.
- Automated lighting: Wi-Fi-enabled bulbs and switches that can be scheduled, dimmed or controlled by voice commands.
- Smart thermostats: Devices that learn your habits and adjust heating and cooling to maximize energy efficiency.
- Whole-home audio and entertainment: Integrated speakers and streaming devices that provide seamless audio and video throughout the home.
- Motorized shades and blinds: Window coverings that can be scheduled or



© ADOBE STOCK

adjusted remotely for energy savings and privacy.

- Voice assistants and hubs: Systems like Amazon Alexa, Google Assistant and Apple HomeKit that serve as the control center for multiple devices.
- **Smart appliances:** Refrigerators, ovens, washing machines and other appliances that connect to mobile apps for remote operation.
- Irrigation systems: Smart sprinklers that adjust watering schedules based on weather forecasts and soil moisture levels.

WHY HIRE A PROFESSIONAL?

While many smart devices are designed for simple installation, integrating multiple systems can be complex. A professional installer ensures that all components communicate effectively, minimizing connectivity issues and optimizing performance.

A professional installer can connect and synchronize multiple devices across different platforms, ensuring they function as a cohesive system rather than standalone products. Smart home devices rely on a strong, secure Wi-Fi connection. An installer can optimize your network to prevent connectivity issues, reduce lag and enhance security against cyber threats. A pro can design a system tailored to your lifestyle, recommending the best devices and automation setups for your home.

Incorrect wiring, poor device placement or improper configuration can lead to malfunctions. A trained technician ensures everything is installed correctly and works as intended. Many smart home professionals offer troubleshooting, updates and maintenance services to keep your system running smoothly.

HOW TO FIND THE RIGHT SMART HOME INSTALLER

To ensure a successful installation, consider the following when hiring a professional:

- Check certifications. Look for installers certified by organizations like CEDIA (Custom Electronic Design & Installation Association) or other industry groups.
- Review experience and specialties. Choose a pro with experience in the specific systems you want, whether it's security, lighting, entertainment or full-home automation.
- Ask about compatibility. Ensure the installer is knowledgeable about cross-platform integration if you're using multiple brands and devices.
- Request references and reviews. Look for customer feedback and ask for examples of past installations.
- Understand costs and warranties. Get a detailed estimate upfront and inquire about warranties on both labor and equipment.

A well-designed smart home system enhances comfort, security and efficiency. While DIY installations work for some, a professional can provide seamless integration, expert recommendations and ongoing support. By hiring the right pro, homeowners can enjoy a fully connected and automated home without the frustration of troubleshooting complex setups.